

Isoclean® Healthcare Platform Isolator

(Inflatable Seal Model)

Optimized Solution for Sterile/Aseptic Applications

Introduction

The Isoclean[®] Healthcare Platform Isolator – Inflatable Seal Model (HPI-IS) facilitates the isolation of a product/process while providing the required sterile environment. HPI-IS is designed with inflatable seals and automated dampers. The standard unit is fully integrated with auto pressure hold testing and BioVapTM biodecontamination system (hydrogen peroxide-based system with H₂O₂ sensors and catalytic converter).

The integration of Esco BioVap[™] allows master and independent biodecontamination of main chamber and passthrough chambers.

This design facilitates ease of isolation control especially during pressure decay testing and bio-decontamination process. This model can be adjusted on-site to operate in positive or negative pressure regime. It is available in recirculating or total exhaust configuration.

Main Features

- This model is capable of expanding up to 3 modules of 2-glove main chamber with 2 modules of passthrough chamber (left and right).
- Capable of automated pressure hold testing (APHT) and automated biodecontamination with log⁶ reduction in bioburden.
- HEPA (H14) filter (as per EN 1822) with a typical efficiency of > 99.995% at Most Penetrating Particle Size as per EN1822; provide superior ISO Class 5 air cleanliness as per ISO 14644-1
- Containment enclosure classification: Class 2 as per ISO 10648-2
- Doors with Inflatable Seals configured with electromagnetic interlock ensures safety and containment during material transfer

* Where client-supplied compressed air is not available, HPI-IS-BVP can come with mobile air compressor to support inflatable seals in the window and dampers, and the BioVap[™] biodecontamination system.

Applications

- Aseptic and/or Potent Compounding
- Benchtop/Small-scale Aseptic Formulation and Filling
- Cosmeceutical
- Cell and Gene Therapy
- Peptide Production
- Pharmacy Compounding
- R&D and Clinical Trials
- Small-scale Potent Material Handling
- Sterility Testing

Options:

- Aseptic Liquid Transfer Port
- Available in Recirculating or Total Exhaust Configuration
- Integration of a side-mounted CO₂ Incubator
- Glove Leak Tester
- Glove Port Sizes Circular (200 x 200 mm) or Oval (200 x 300 mm)
- CCTV Integration
- Access to Rear View Monitor
- Provision for Tabletop Sterility Test Pump
- Mechanical and controls integration of Viable/Non-viable Particle Monitoring

HPI-IS Airflow Pattern

Total Exhaust Configuration

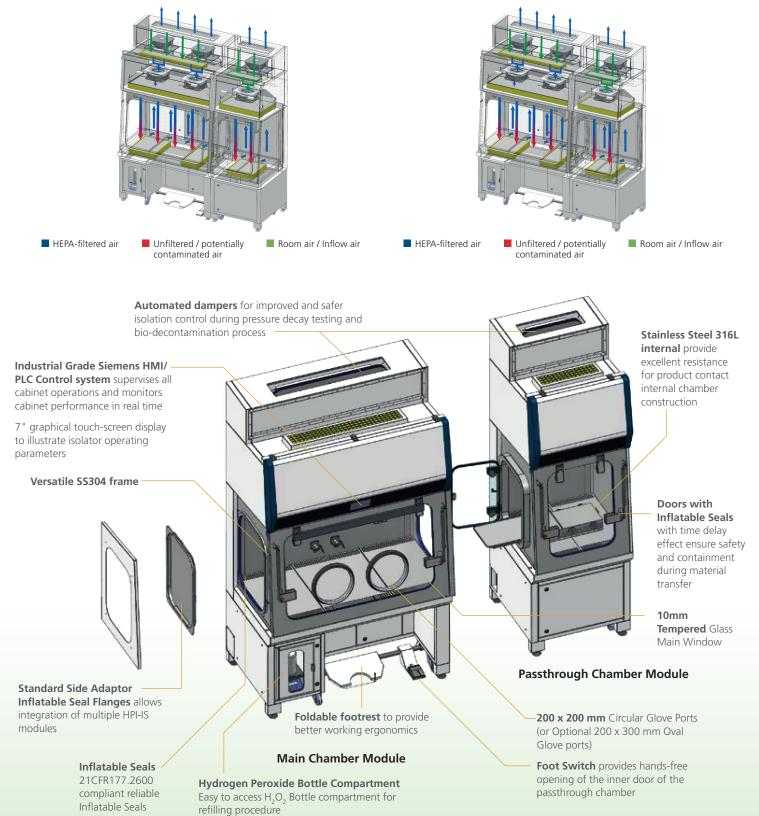
The main chamber and passthrough chamber are independent systems equipped with its own blower and filter.

Ambient air is pulled through the inlet prefilter and downflow filter placed on top of the isolator. The HEPA (H14) filter provides a laminar airflow providing ISO Class 5 air cleanliness to the main chamber and the passthrough chamber. The exhaust fan pulls the air and passes through the HEPA (H14) filter below the work zone, resulting to the air being pulled to the back plenum. It is then totally exhausted through the optional HEPA (H14) or carbon filter at the top portion of the isolator.

Recirculating Configuration

The main chamber and passthrough chamber are independent systems equipped with its own blower and filter.

Ambient air is pulled through the inlet prefilter and downflow filter placed on top of the isolator. The HEPA (H14) filter provides a laminar airflow providing ISO Class 5 air cleanliness to the main chamber and the passthrough chamber. The exhaust fan pulls the air and passes through the HEPA (H14) filter below the work zone, resulting to the air being pulled to the back plenum. A percentage of the air is recirculated back to the main chamber/passthrough chamber, while a smaller percentage is then exhausted through the optional HEPA (H14)/Carbon Filter filter at the top portion of the isolator.

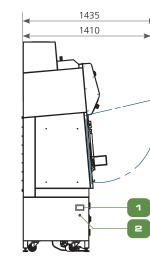


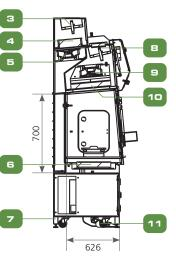


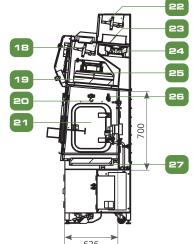
ISOCLEAN® Healthcare Platform Isolator - Inflatable Seal Model (HPI-IS)		2-Glove Main Chamber	3-Glove Main Chamber	4-Glove Main Chamber	Pass Chamber	3-way Pass Chamber		
External Dimension (W x D x H)*		1350 x 860 x 2355 mm	1645 x 860 x 2355 mm	1950 x 860 x 2355 mm	730 x 860 x 2355 mm	730 x 860 x 2355 mm		
Internal Dimension (W x D x H)		1290 x 620 x 700 mm	1595 x 620 x 700 mm	1902 x 620 x 700 mm	670 x 626 x 700 mm	670 x 626 x 700 mm		
Isolator Construction	External Body	ISOCIDE TM Powder-coated electrogalvanized steel						
	Internal Chamber	2.0 mm Stainless steel 316L						
	Outer doors	10 mm Tempered Glass						
	Inner doors	25 mm Acrylic						
Airflow Regime		Unidirectional/Laminar Airflow (Recirculating or Total Exhaust/Single-Pass Airflow Models are available)						
Pressure		Positive or Negative, minimum 37 Pa			Positive or Negative, minimum 25 Pa			
Downflow Velocity		0.45 m/s +/-20%			0.30 m/s +/- 20%			
Sound Level		≤ 80 dBA						
Chamber Lighting		Minimum 500 Lux			No lighting for PTC Module			
Biodecontamination		BioVap Biodecontamination System						
	During FAT/IQOQ/ SAT	Class 2 Containment as per ISO 10648-2						
	Automated Daily Routine	Class 3 Containment as per ISO 10648-2 (prior to each decontamination)						
Electrical Requirement		220-240 VAC, 50/60 Hz, 1Ø 380-480 VAC, 50/60 Hz, 3Ø						
Compressed Air Requirement		Min 6 Bar-g, max 12 Bar-g with 200 Liter per Minute Flow						
Isolator Surface Finish	Internal Chamber	≤ 0.4 Ra						
НМІ Туре		HMI Siemens 7" Note: Industrial PC upgrade is available as optional						
Control System		Industrial Grade PLC Siemens						
Exhaust Duct Requirement (by Client)		250 mm (10") Duct from Isolator to Outside Optional: Exhaust Collar for ducted unit						
		560 kg (1234.6 lbs)	690 kg (1521.2 lbs)	850 kg (1873.9 lbs)	320 kg (705.5 lbs)	Contact Esco office for more details		
		725 kg (1598.35 lbs)	1015 kg (2237.7 lbs)	TBA	560 kg (1234.6 lbs)	Contact Esco office for more details		
Shipping dimension		1680 x 1300 x 2500mm (66.14 x 51.18 x 98.42")	2200 x 1000 x 2500mm (86.61 x 39.37 x 98.42 ")	2200 x 1000 x 2500mm (86.61 x 39.37 x 98.42")	1050 x 1100 x 2500mm (41.33 x 43.30 x 98.42")	Contact Esco office for more details		

* Without Exhaust Collar

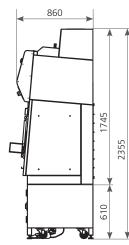
BUILDING EXHAUST REQ	UIREMENT	2-Glove Main Chamber	3-Glove Main Chamber	4-Glove Main Chamber		
Total Exhaust (Single Pass)	Process Chamber	1100 cmh @ 500 Pa	1300 cmh @ 600 Pa	1600 cmh @ 700 Pa		
Total Exhaust (Single Pass)	Pass Chamber	410 cmh				
Desireulation	Process Chamber	550 cmh @ 250 Pa	650 cmh @ 300 Pa	800 cmh @ 350 Pa		
Recirculating	Pass Chamber	205 cmh				







Ā





- Electrical Outlet for Mobile Compressor (Optional)
- Power Inlet
- Pass Chamber Exhaust Damper
- Pass Chamber Catalytic Converter
- Pass Chamber Exhaust Fan
- Pass Chamber Exhaust HEPA Filter, H14
- Levelling Feet
- Pass Chamber Inlet Damper
- Pass Chamber Supply Fan
- 10 Pass Chamber Supply HEPA Filter, H14
- 11. Castor Wheel
- 12 Provision for Viable Air Sampler (Impactor)
- 13 Pass Chamber Sliding Tray
- Pass Chamber Pre-Filter, M6 14
- 15. Compressed Air Inlet Port

- 35
- 16. Process Chamber Inlet HEPA Filter, H14, (Process Chamber Only) 17 Glove Extender

670

730

12

14

15

28

29

30

31

32

33

34

270

1290

П

2810

1350

П 670

730

15

16

17

36

37

38

39

40

41

42

13

44

672

- 18. Process Chamber Inlet Damper Process Chamber Supply HEPA Filter, 19.
- H14
- 20. IV Bar with Hooks
- 21. Ptc Inner Door (Acrylic), Inflatable Seal
- 22. Process Chamber Exhaust Damper
- 23. Process Chamber Catalytic Converter
- 24. Process Chamber Exhaust Fan
- 25. Process Chamber Supply Fan
- 26. Process Chamber Nozzle

Connection

27. Process Chamber Exhaust HEPA Filter, H14 Visual And Audible Alarm Buzzer

USB Port For HMI service and Data

Emergency Stop Button Emergency Stop Reset Button 38.

30.

31.

32

33.

34.

35.

36.

37.

Seal

Scale

39 Isolator Led Light

HMI 7", Siemens

40 Circular Glove Port 200x200mm

Footswitch For Inner Door

٦

Pass Chamber Outer Door Push Button

Pass Chamber Temp And Rh Sensor

Pass Chamber Glass Door Inflatable

H₂O₂ Sterilant Bottle with Weighing

Process Chamber Temp And Rh Sensor

٥

- 41. Process Chamber Glass Inflatable Seal
- 42. IP-66 Rated Receptacle
- H₂O₂ Room Sensor (Optional) 43.
- 44. Footrest 45. Pass Chamber Nozzle

HARMA

28

29.

Esco Pharma Pte Ltd

19 Changi South Street 1 Singapore 486779 • Tel: +65 65420833 Email: csis.pharma@escolifesciences.com

Esco Technologies, Inc.

903 Sheehy Drive, Suite F, Horsham, PA 19044, USA Toll-Free USA and Canada: 1-877-479-3726 Tel: 215 441 9661 • Email: eti.pharma@escolifesciences.com

Esco GB Ltd

Unit 2 R-evolution @ Gateway 36, Kestrel Way, Barnsley, S70 5SZ Tel: +44 (0) 1226 360 799 • Email: egb.pharma@escolifesciences.com

Esco Lifescience Offices: Bangladesh | China | Denmark | Germany | Hong Kong | India | Indonesia | Lithuania | Malaysia | Myanmar | Philippines | Russia | Singapore | South Africa | South Korea | Taiwan | Thailand | UAE | UK | USA | Vietnam