

Cleanroom Air Showers



Introduction

Air Showers are self contained chambers installed at entrances to cleanrooms and other controlled environments. They minimize particulate matter entering or exiting the clean space. Personnel and materials entering or exiting the controlled environment are "scrubbed" by high velocity ULPA-filtered air jets with velocities of 18-30 m/s (3,543 - 5,906 fpm) Contaminated air is then drawn through the base within the unit, filtered and recirculated.

Esco is the pioneering company for the construction of air showers with different applications on areas in the micro-electronics, semiconductors, pharmaceutical, spray painting, laboratory animal research and food markets.

Cleanroom Applications: The greatest source of particulate contamination in a cleanroom is the operator. Air showers are installed between change areas and the cleanroom. The air shower augments the cleanroom operating protocol by reminding the operators that they are entering a controlled environment.

Pharmaceutical and Lab Animal Research Applications: Air showers maintain the cleanliness of the pharmaceutical production and laboratory animal breeding areas. It can also minimize egress of hazardous substances and allergens exiting the controlled environment.

Main Features

- High velocity shower jets running at 18-30 m/s to ensure efficient scrubbing action to remove particulate matter.
- Operating modes can be programmed in the field.
- Microprocessor controller supervises all functions.
- Mini-pleated ULPA filtration achieves > 99.9999% typical efficiency at 0.3 micron particles.
- A disposable pre-filter with 85% arrestance extends the life of the main filter.
- An emergency stop button is mounted on both sides of the shower.
- Indicator lights mounted on both sides of the exterior of the air shower to regulate traffic flow, in and out of the cleanroom.
- Permanently lubricated direct drive centrifugal blowers used in conjunction with stainless steel air nozzles.

EAS, Cleanroom Air Shower Series Comparison Chart					
Model	Airflow	Door			
EAS (A-Series)	Single Sided	Single leaf			
EAS (B-Series)	Double Sided	Single leaf			
EAS (C-Series)	Double Sided	Double leaf			

See the Specification Chart for more details

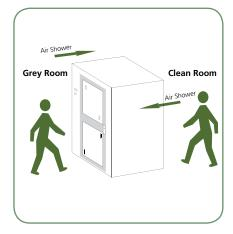


Air Shower Operating Sequences

Unlike conventional air showers which are delivered with a fixed operating sequence, the Esco Air Shower's operating sequence may be selected from three pre-programmed sequences:







One-Way

Personnel may enter the controlled environment but not exit through the air shower. At the idle state, the clean side door is locked while the grey side is unlocked. This mode of operation is useful for controlling traffic patterns in and out of the controlled environment.

Two-Way One-Way

Personnel may enter or exit the controlled environment through the air shower. The air shower program is able to detect if the person is entering or exiting the controlled environment via door sensors and a time-sequenced control.

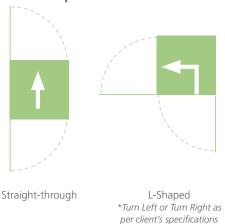
Two-Way

Personnel may enter or exit the controlled environment through the air shower. In both directions the air shower is activated. This mode of operation is useful in pharmaceutical and lab animal research applications to prevent the egress of hazardous substances and allergens from the controlled environment.

EAS Blowing Type







Single Side Blowing (EAS-A series) Optional Three Side Blowing *With Top Blowing





German made ebm-papst® permanently lubrocated centrifugal motor/blowers with external rotor designs. Motors selected for energy efficiency compact design and flat profile. Completely integrated assembly optimizes motor cooling. All rotating parts balanced for smooth, quiet, vibration-free operation.



ESCO



ULPA Filtration System

ULPA filter(s) provide 99.9999% typical efficiency for particle sizes of 0.1 to 0.3 microns.



Light Indicator and Emergency Switch

Indicator lamps indicate if doors are locked or unlocked, thereby regulating the flow of personnel in and out of the air shower.

Emergency buttons mounted on both external faces of the shower unlock all doors instantly.



4

Heavy-duty, durable aluminum framed door assemblies are constructed with glass windows permitting visibility.

Esco Cleanroom Air Shower Model EAS-2C_.

Cleanroom Products • Esco Cleanroom Air Showers



Key Features

- Esco Air Shower filters meet the IEST-RP-CC001.3 recommended practice for HEPA performance (USA), and EN 1822 for H14 performance (EU).
- The automatic reset feature unlocks the doors preventing accidental lock-outs in cases when an operator opens the air shower without actually entering.
- In case of a power failure, all doors are unlocked automatically, and the settings are retained
- A disposable pre-filter with 85% arrestance extends the life of the main filter.
- The air shower is constructed of electro-galvanised steel sheets with an abrasion-resistant oven-baked powder coated finish.
- Each air shower is individually factory tested for safety and performance in accordance with international standards.
- Robust construction qualifies the air shower for the most demanding applications. The air shower is carefully assembled and readily installed and operated when shipped.
- Each unit is shipped with a documentation outlining the tests undertaken and its individual results.
- All electrical components are UL listed / recognised.
- The Air Shower is warranted for one year excluding consumable parts and accessories.



FastTrack models are available for shipment within 1 week from order placement, from Esco Singapore, to destinations around the world. The following models are available under this program: EAS-1A1 & EAS-1B1.



General Specifications, Cleanroom Air Shower, Model EAS (A-Series) Note to customer: Insert electrical voltage number into last model number digit _ when ordering. EAS-3A Model EAS-1A EAS-2A 1260 x 1000 x 2050 mm 49.7" x 39.4" x 80.7" 1260 x 2000 x 2050 mm 49.7" x 78.7" x 80.7" 1260 x 3000 x 2050 mm 49.7" x 118.1" x 80.7" External Dimensions (W x D x H) 790 x 920 x 1930 mm 790 x 1920 x 1930 mm 790 x 2920 x 1930 mm Internal Work Area, Dimensions (W x D x H) 31.1" x 36.2" x 76.0" 31.1" x 75.6" x 76.0" 31.1" x 115" x 76.0" Clear Door Opening (WxH) 715 x 1835 mm Air Change (18-30 m/s) 137-227/Hr 131-218/Hr 129-215/Hr Initial Airflow Velocity 18-30 m/s (3,543 - 5,906 fpm) **Number of Nozzles** 6 18 12 Air Shower Duration Factory set at 12 seconds (adjustable) Persons Per Cycle 1 2-3 4 8-12 Personnel Flow (Persons / Min.) Above figures based on: Total Cycle Time of 16 seconds (12 seconds of Air Shower + 4 seconds for buffer time / personnel entrance and exit) Main Filter: >99.9999% at 0.3 μm Pre-Filter: Arrestance 85%, efficiency 20% Main Filter: ULPA filter Pre-Filter: Disposable and non-washable polyester fibers 17 W x 2 17 W x 4 17 W x 6 Air Shower Construction 1.5 mm/ 0.06"/18 electro-galvanised steel / White oven-baked epoxy powder-coated finish Max. Power Consumption Current, BTY/Hr 245 W, 1.2 A, 500 BTU/ Hr 490 W, 2.4 A, 1000 BTU/ Hr 735 W, 3.5 A, 1499 BTU/ Hr **During Operation** 113 W, 0.5 A, 231 BTU/ Hr 226 W, 1 A, 461 BTU/ Hr 339 W, 1.5 A, 692 BTU/ Hr **During Standby** 220-240V, AC, 50Hz, 1Ø EAS-1A1 EAS-2A1 EAS-3A1 110-130V, AC, 60Hz, 1Ø EAS-1A2 EAS-2A2 EAS-3A2 220-240V, AC, 60Hz, 1Ø EAS-1A3 EAS-2A3 EAS-3A3 **Gross Weight** 390 kg (858 lbs) 660 kg (1,452 lbs) 980 kg (2,156 lbs) 1450 x 1250 x 2152 mm 1450 x 1250 x 2152 mm Assembled (W \times D \times H) N/A 57.1" x 49.2" x 84.7" 57.1" x 49.2" x 84.7" 1450 x 1250 x 2152 mm 1450 x 1250 x 2152 mm Pallet A N/A 57.1" x 49.2" x 84.7" 57.1" x 49.2" x 84.7" 1450 x 1250 x 2152 mm 1450 x 1250 x 2152 mm Module Form Pallet B N/A Shipping Dimensions, $(W \times D \times H)$ 57.1" x 49.2" x 84.7 57.1" x 49.2" x 84.7 1450 x 1250 x 2152 mm Pallet C N/A N/A 57.1" x 49.2" x 84.7"

Esco Cleanroom Air Showers, Modes of Shipment, Model EAS-2A_

Pallet A

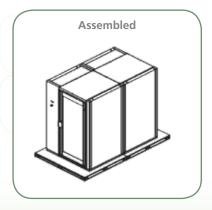
Pallet B

Unassembled (W x D x H)

Assembled

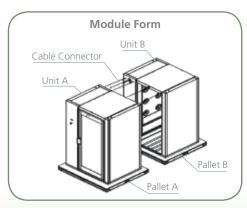
Module Form

Unassembled



Shipping Volume,

Maximum



2100 x 1300 x 778 mm

82.7" x 51.2" x 30.6"

N/A

3.90 m3 (138 cu.ft.)

N/A

2.12 m3 (75 cu.ft.)

2100 x 1300 x 924 mm

82.7" x 51.2" x 36.4"

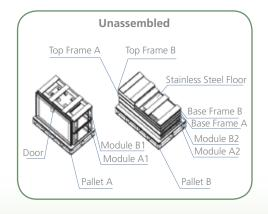
2100 x 1300 x 632 mm

82.7" x 51.2" x 24.9"

7.80 m3 (276 cu.ft.)

7.80 m3 (276 cu.ft.)

4.24 m3 (150 cu.ft.)



2100 x 1300 x 1296 mm

82.7" x 51.2" x 51.0"

2100 x 1300 x 781 mm

82.7" x 51.2" x 30.7"

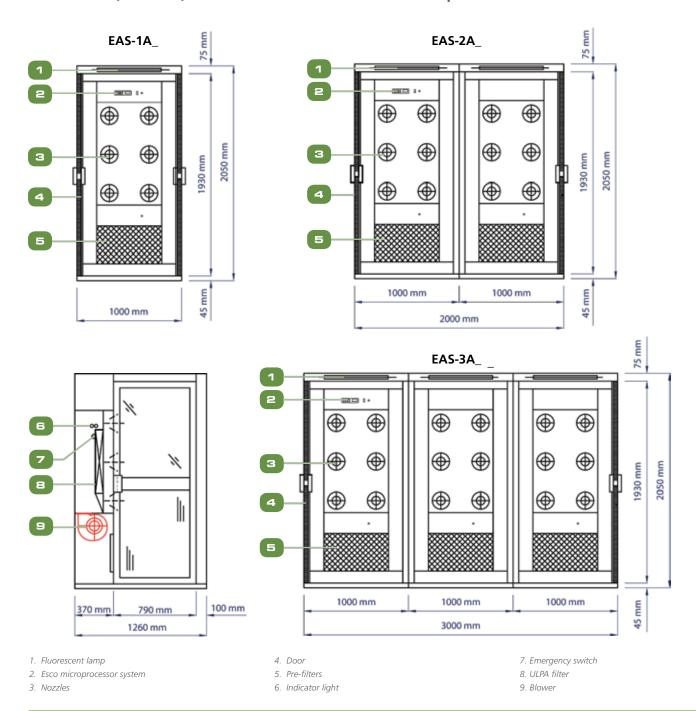
N/A

11.70 m3 (414 cu.ft.)

5.66 m3 (200 cu.ft.)

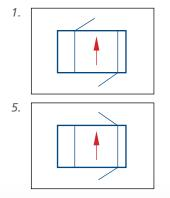
Cleanroom Products • Esco Cleanroom Air Showers

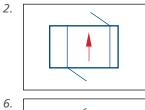
Model EAS (A-Series) Cleanroom Air Shower Technical Specifications

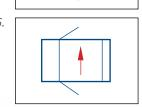


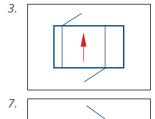
Model EAS (A-Series), Door Direction

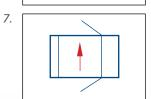
(Factory Configured. Choose One When Ordering.)

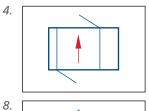


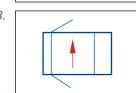












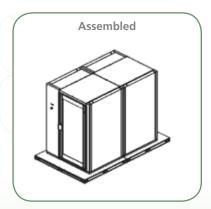


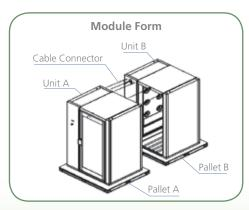
General Specifications, Cleanroom Air Shower, Model EAS (B-Series)*

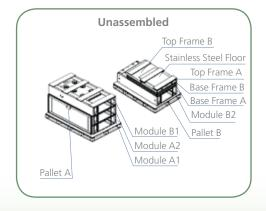
Note to customer: Insert electrical voltage number into last model number digit _ when ordering.

	No adal		FAC 4D	FAC 3B	FAC 2D
Model			EAS-1B_	EAS-2B_	EAS-3B_
External Dimensions (W x D x H)			1530 x 1000 x 2050 mm 60.2" x 39.4" x 80.7"	1530 x 2000 x 2050 mm 60.2" x 78.7" x 80.7"	1530 x 3000 x 2050 mm 60.2" x 118.1" x 80.7"
Internal Work Area, Dimensions (W x D x H)			790 x 920 x 1930 mm 31.1" x 36.2" x 76.0"	790 x 1920 x 1930 mm 31.1" x 75.6" x 76.0"	790 x 2920 x 1930 mm 31.1" x 115" x 76.0"
Clear Door Opening (WxH)			715 x 1835 mm		
Air Change (18-30 m/s)			273-454/Hr	261-435/Hr	258-429/Hr
Initial Airflow Velocity				18-30 m/s (3,543 - 5,906 fpm)	
Number of Nozzles			12	24	36
Air Shower Duration				Factory set at 12 seconds (adjustable	*)
Persons Per Cycle			1	2-3	
Personnel Flow (Persons / Min.)			4	8-12	
			Above figures based on: Total Cycle Time of 16 seconds (12 seconds of Air Shower + 4 seconds for buffer time / personnel entrance and exit)		
Filtration Efficiency			Main Filter: >99.9999% at 0.3 μm Pre-Filter: Arrestance 85%, efficiency 20%		
Filtration Elements			Main Filter: ULPA filter Pre-Filter: Disposable and non-washable polyester fibers		
Fluorescent Lamp			17 W x 2	17 W x 4	17 W x 6
Air Shower Construction	1		1.5 mm/ 0.06"/18 electro-g	galvanised steel / White oven-baked	epoxy powder-coated finish
Max. Power Consumption Current, BTY/Hr	During Operation		500 W, 2.3 A, 1020 BTU/ Hr	1000 W, 4.6 A, 2040 BTU/ Hr	1500 W, 7 A, 3060 BTU/ H
	During Standby		162 W, 0.7 A, 330 BTU/ Hr	200 W, 1 A, 408 BTU/ Hr	250 W, 1.1 A, 510 BTU/ Hr
Electrical	220-240V, AC, 50Hz, 1Ø		EAS-1B1	EAS-2B1	EAS-3B1
	110-130V, AC, 60Hz, 1Ø		EAS-1B2	EAS-2B2	EAS-3B2
	220-240V, AC, 60Hz, 1Ø		EAS-1B3	EAS-2B3	EAS-3B3
	Note: Customer must provide isolator switch on site.				
Gross Weight		450 kg (990 lbs)	820 kg (1808 lbs)	1250 kg (2750 lbs)	
Shipping Dimensions, Maximum (W x D x H)*	Assembled (W x D x H)		1750 x 1250 x 2152 mm 68.9" x 49.2" x 84.7"	1750 x 2500 x 2152 mm 68.9" x 98.4" x 84.7"	N/A
	Module Form (W x D x H)	Pallet A	N/A	1750 x 1250 x 2152 mm 68.9" x 49.2" x 84.7"	1750 x 1250 x 2152 mm 68.9" x 49.2" x 84.7"
		Pallet B	N/A	1750 x 1250 x 2152 mm 68.9" x 49.2" x 84.7"	1750 x 1250 x 2152 mm 68.9" x 49.2" x 84.7"
		Pallet C	N/A	N/A	1750 x 1250 x 2152 mm 68.9" x 49.2" x 84.7"
	Unassembled (W x D x H)	Pallet A	2100 x 1300 x 1048 mm 82.7" x 51.2" x 41.3"	2100 x 1300 x 1296 mm 82.7" x 51.2" x 51.0"	2100 x 1300 x 1668 mm 82.7" x 51.2" x 65.7"
		Pallet B	N/A	2100 x 1300 x 800 mm 82.7" x 51.2" x 31.5"	2100 x 1300 x 1219 mm 82.7" x 51.2" x 48.0"
Shipping Volume, Maximum	Assembled		4.70 m³ (166 cu.ft.)	9.40 m³ (333 cu.ft.)	N/A
	Module Form		N/A	9.40 m³ (333 cu.ft.)	14.10 m³ (499 cu.ft.)
	Unassembled		2.83 m³ (100 cu.ft.)	5.71 m³ (202 cu.ft.)	7.87 m³ (279 cu.ft.)

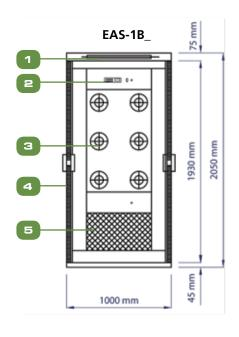
Esco Cleanroom Air Showers, Modes of Shipment, Model EAS-2B_

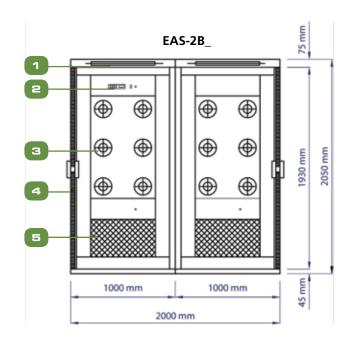


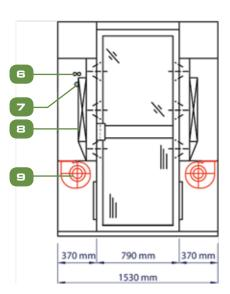


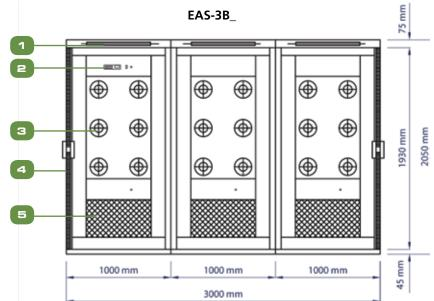


Cleanroom Products • Esco Cleanroom Air Showers









- 1. Fluorescent lamp
- 2. Esco microprocessor system
- 3. Nozzles

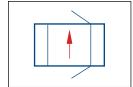
- 4. Door
- 5. Pre-filters
- 6. Indicator light

- 7. Emergency switch
- 8. ULPA filter
- 9. Blower

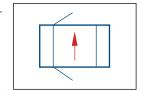
Model EAS (B-Series), Door Direction

(Factory Configured. Choose One When Ordering.)

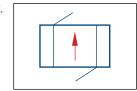
1.



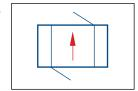
2.



3.



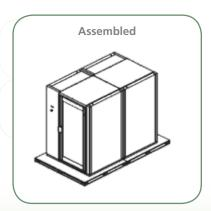
4.

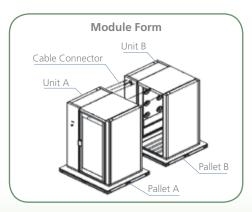


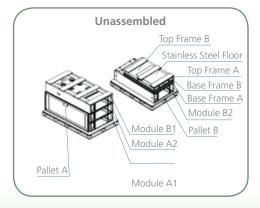


General Specifications, Cleanroom Air Shower, Model EAS (C-Series)* Note to customer: Insert electrical voltage number into last model number digit _ when ordering. Model EAS-2C EAS-3C 2330 x 2000 x 2050 mm 2330 x 3000 x 2050 mm External Dimensions (W x D x H) 91.7" x 78.7" x 80.7" 91.7" x 118.1" x 80.7" 1590 x 1920 x 1930 mm 1590 x 2920 x 1930 mm Internal Work Area, Dimensions (W x D x H) 62.6" x 75.6" x 76.0" 62.6" x 115" x 76.0" Clear Door Opening (WxH) 1515 x 1835 mm Air Change (18-30 m/s) 130-216/Hr 128-214/Hr 18-30 m/s (3,543 - 5,906 fpm) 24 36 Air Shower Duration Factory set at 12 seconds (adjustable) Persons Per Cycle 2-3 4-6 8-12 15-23 Personnel Flow (Persons / Min.) Above figures based on: Total Cycle Time of 16 seconds (12 seconds of Air Shower + 4 seconds for buffer time / personnel entrance and exit) Main Filter: >99.9999% at 0.3 μm Pre-Filter: Arrestance 85%, efficiency 20% Main Filter: ULPA filter Pre-Filter: Disposable and non-washable polyester fibers 17 W x 8 17 W x 12 1.5 mm/ 0.06 "/18 electro-galvanised steel / White oven-baked epoxy powder-coated finish Max. Power Consumption Current, 1000 W, 2.3 A, 1020 BTU/ Hr 1500 W, 7 A, 3060 BTU/ Hr **During Operation** 162 W, 0.7 A, 330 BTU/ Hr 250 W, 1.1 A, 510 BTU/ Hr **During Standby** 220-240V, AC, 50Hz, 1Ø EAS-2C1 EAS-3C1 110-130V, AC, 60Hz, 1Ø FAS-2C2 FAS-3C2 Electrical EAS-2C3 EAS-3C3 220-240V, AC, 60Hz, 1Ø **Gross Weight** 910 kg (2006 lbs) 1660 kg (3660 lbs) 2500 x 2500 x 2232 mm N/A Assembled (W \times D \times H) 98.4" x 98.4" x 87.9" 2500 x 1250 x 2232 mm 98.4" x 49.2" x 87.9" 2500 x 1250 x 2232 mm 98.4" x 49.2" x 87.9" Pallet A 2500 x 1250 x 2232 mm 2500 x 1250 x 2232 mm Module Form Pallet B $(W \times D \times H)$ 98.4" x 49.2" x 87.9" 98.4" x 49.2" x 87.9" Shipping Dimensions, Maximum (W x D x H)* 2500 x 1250 x 2232 mm Pallet C N/A 98.4" x 49.2" x 87.9" 2100 x 1300 x 1296 mm 2100 x 1300 x 1668 mm Pallet A 82.7" x 51.2" x 51.0" 82.7" x 51.2" x 65.7 Unassembled $(W \times D \times H)$ 2100 x 1300 x 1219 mm 82.7" x 51.2" x 48.0" 2100 x 1300 x 800 mm Pallet B 82.7" x 51.2" x 31.5" Assembled 13.94 m³ (493 cu.ft.) N/A Shipping Volume, Maximum 13.94 m³ (493 cu.ft.) 20.91 m³ (740 cu.ft.) Module Form 5.71 m³ (202 cu.ft.) 7.87 m³ (279 cu.ft.) Unassembled

Esco Cleanroom Air Showers, Modes of Shipment, Model EAS-2C_

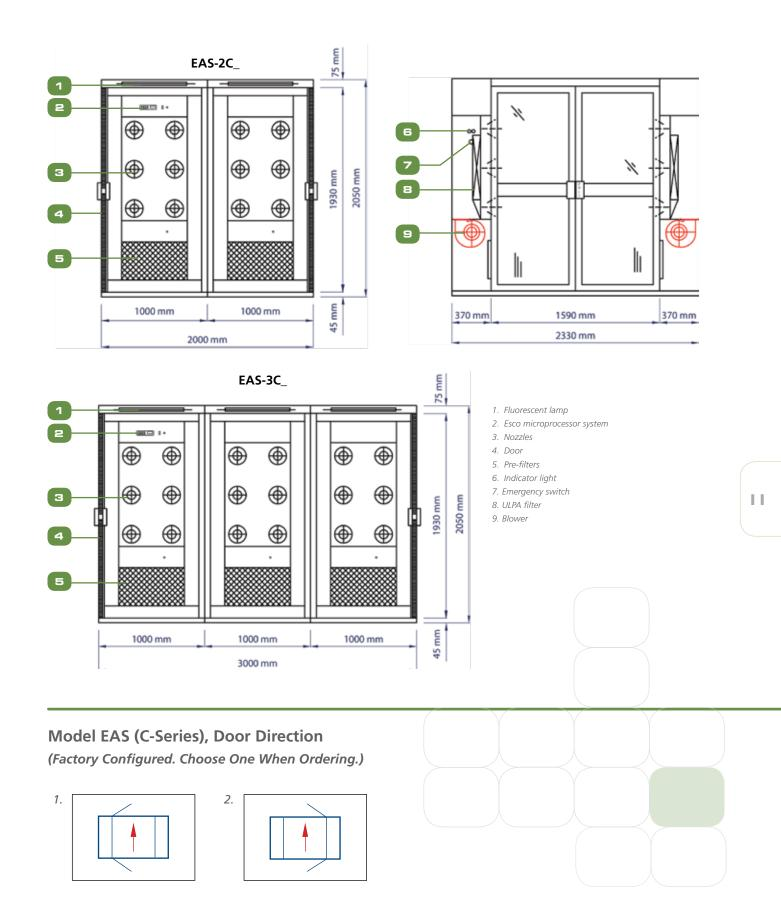






Cleanroom Products • Esco Cleanroom Air Showers

Model EAS (C-Series) Cleanroom Air Shower Technical Specifications






ESCO GLOBAL NETWORK 42 Locations In 21 Countries All Over The World



Ceiling Laminar Airflow Units
Cleanroom Transfer Hatch
Containment Barrier Isolator (CBI)
Downflow Booth (DFB)
Dynamic Floor Label Hatch
Dynamic Pass Box
Evidence Drying Cabinet
Garment Storage Cabinet
General Processing Platform Isolator (GPPI)
Laminar Flow Horizontal Trolley
Laminar Flow Straddle Units, Single and Double
Laminar Flow Vertical Trolley
Pass Box
Soft Wall Cleanroom
Sputum Booth
Ventilated Balance Enclosure (VBE)

Weighing and Dispensing Containment Isolator (WDCI)

Since 1978, Esco has emerged as a leader in the development of controlled environment, laboratory and pharmaceutical equipment solutions. Products sold in more than 100 countries include biological safety cabinets, fume hoods, ductless fume hoods, laminar flow clean benches, animal containment workstations, cytotoxic cabinets, hospital pharmacy isolators, and PCR cabinets and instrumentation. With the most extensive product line in the industry, Esco has passed more tests, in more languages, for more certifications, throughout more countries than any biosafety cabinet manufacturer in the world. Esco remains dedicated to delivering innovative solutions for the clinical, life science, research and industrial laboratory community. www.escoglobal.com.





Esco Pharma

21 Changi South Street 1 Singapore 486777 • Tel: +65 65420833 Fax: +65 65426920 • Email: csis.pharma@escoglobal.com

Esco Technologies, Inc.

2512 Metropolitan Drive, Suite 120 B Feasterville- Trevose, PA 19053-6738

Tel: 215 322 2155 • Email: eti.pharma@escoglobal.com

Esco Gb Ltd

Unit 2 R-evolution @ Gateway 36, Kestrel Way, Barnsley, S70 5SZ Tel: +44 (0) 1226 360 799 • Email: egb.pharma@escoglobal.com

Esco Global Offices: Bangladesh | Cameroon | China | Denmark | Germany | Hong Kong | Indonesia | Italy | Lithuania | Malaysia | Myanmar | Philippines | Russia | Singapore | South Africa | South Korea | Taiwan | Thailand | UAE | UK | USA | Vietnam



















9010033_Cleanroom_EAS_Pranma8coloute_A_A_v_G09702000

9010033_Cleanroom_EAS_Pranma8coloute_A_A_v_G09702000

Eco can accept no responsibility for possible enros in catalogue, biochutes and other printer

Eco reserve the right to a left is producted and specifications without notice. All trademarks at in

This material are the rocentry of Eco and the resoctive companies.